



SURFACE MOUNT RECTIFIER

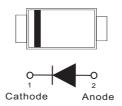
VOLTAGE 50 to 1200 Volt CURRENT 1 Ampere

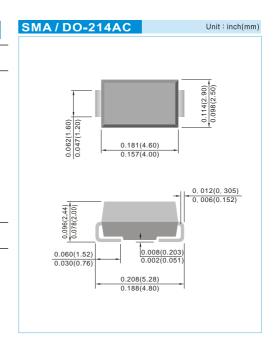
FEATURES

- For surface mounted applications in order to optimize board space
- · Easy pick and place
- Plastic package has Underwriters Laboratory Flammability Classification 94V-O
- Low Forward Drop
- High temperature soldering : 260°C /10 seconds at terminals
- Glass Passivated Chip Junction
- Lead free in compliance with EU RoHS 2011/65/EU directive
- Green molding compound as per IEC61249 Std. . (Halogen Free)

MECHANICAL DATA

- Case: JEDEC DO-214AC molded plastic
- Terminals: Solder plated, solderable per MIL-STD-750, Method 2026
- Polarity: Color band denotes cathode end
- Standard packaging: 12mm tape (EIA-481)
- Weight: 0.002 ounce, 0.067 gram





MAXIMUM RATINGS AND ELECTRICAL CHARACTERISTICS

Ratings at 25°C ambient temperature unless otherwise specified. Single phase, half wave, 60 Hz, resistive or inductive load. For capacitive load, derate current by 20%.

PARAMETER		GS1A	GS1B	GS1D	GS1G	GS1J	GS1K	GS1M	GS1N	UNITS
Maximum Recurrent Peak Reverse Voltage		50	100	200	400	600	800	1000	1200	V
Maximum RMS Voltage		35	70	140	280	420	560	700	840	V
Maximum DC Blocking Voltage		50	100	200	400	600	800	1000	1200	٧
Maximum Average Forward Currenth at T _L =100°C	I _{F(AV)}	1						А		
Peak Forward Surge Current : 8.3ms single half sine-wave superimposed on rated load		35						А		
Maximum Forward Voltage at 1A	V _F	1.1					V			
Maximum DC Reverse Current at Rated DC Blocking $T_j=25$ Voltage $T_j=12$	C I _R	1 50				μΑ				
Typical Junction Capacitance (Note 1)	C					12				pF
Typical Junction Resistance (Note (Note	, 01L	37 150				°C / W				
Operating and Storage Temperature Range		-55 to +150						°C		

NOTES:1. Measured at 1 MHz and applied V_{R} = 4 volts.

- 2. Mounted on a FR4 PCB, single-sided copper, with 100cm² copper pad area
- 3. Mounted on a FR4 PCB, single-sided copper, mini pad.





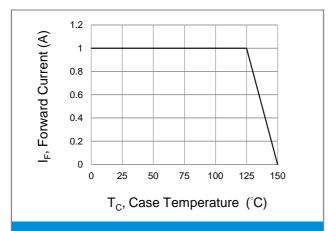


Fig.1 Forward Current Derating Curve

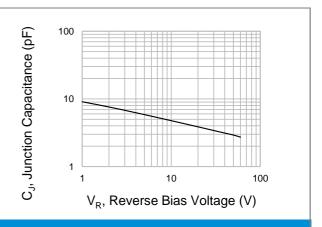


Fig.2 Typical Junction Capacitance

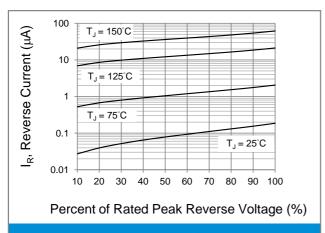


Fig.3 Typical Reverse Characteristics

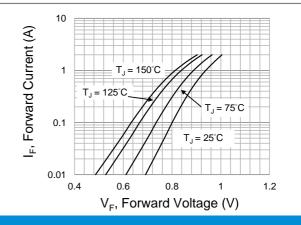
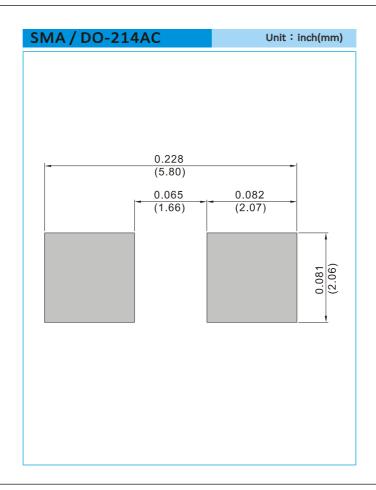


Fig.4 Typical Forward Characteristics





MOUNTING PAD LAYOUT



ORDER INFORMATION

• Packing information

T/R - 7.5K per 13" plastic Reel

T/R - 1.8K per 7" plastic Reel

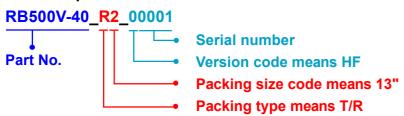




Part No_packing code_Version

GS1A_R1_00001 GS1A_R2_00001

For example:



Packing Code XX				Version Code XXXXX					
Packing type	1 st Code	Packing size code	2 nd Code	HF or RoHS	1st Code	2 nd ~5 th Code			
Tape and Ammunition Box (T/B)	A	N/A	0	HF	0	serial number			
Tape and Reel (T/R)	R	7"	1	RoHS	1	serial number			
Bulk Packing (B/P)	В	13"	2						
Tube Packing (T/P)	Т	26mm	X						
Tape and Reel (Right Oriented) (TRR)	S	52mm	Y						
Tape and Reel (Left Oriented) (TRL)	L	PANASERT T/B CATHODE UP (PBCU)	U						
FORMING	F	PANASERT T/B CATHODE DOWN (PBCD)	D						





Disclaimer

- Reproducing and modifying information of the document is prohibited without permission from Panjit International Inc..
- Panjit International Inc. reserves the rights to make changes of the content herein the document anytime without notification. Please refer to our website for the latest document.
- Panjit International Inc. disclaims any and all liability arising out of the application or use of any product including damages incidentally and consequentially occurred.
- Panjit International Inc. does not assume any and all implied warranties, including warranties
 of fitness for particular purpose, non-infringement and merchantability.
- Applications shown on the herein document are examples of standard use and operation.
 Customers are responsible in comprehending the suitable use in particular applications.
 Panjit International Inc. makes no representation or warranty that such applications will be suitable for the specified use without further testing or modification.
- The products shown herein are not designed and authorized for equipments requiring high level of reliability or relating to human life and for any applications concerning life-saving or life-sustaining, such as medical instruments, transportation equipment, aerospace machinery et cetera. Customers using or selling these products for use in such applications do so at their own risk and agree to fully indemnify Panjit International Inc. for any damages resulting from such improper use or sale.
- Since Panjit uses lot number as the tracking base, please provide the lot number for tracking when complaining.