

UNISONIC TECHNOLOGIES CO., LTD

LM358

LINEAR INTEGRATED CIRCUIT

DUAL OPERATIONAL AMPLIFIER

DESCRIPTION

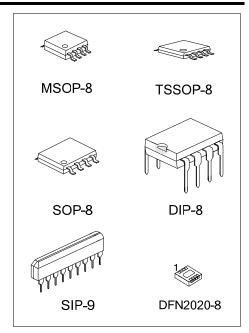
The UTC LM358 consists of two independent high gain, internally frequency compensated operational amplifier. It can be operated from a single power supply and also split power supplies.

FEATURES

*Internally frequency compensated for unity gain. *Wide power supply range 3V - 32V.

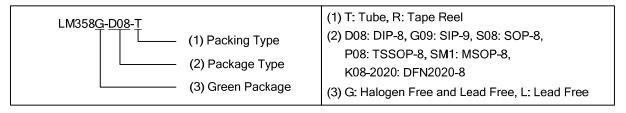
*Input common-mode voltage range include ground.

*Large DC voltage gain.

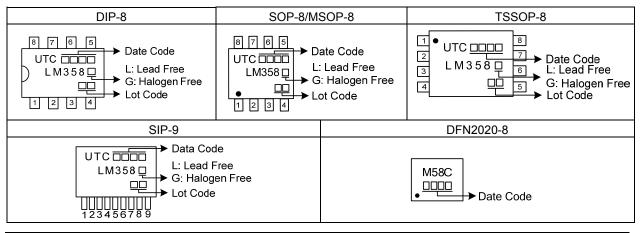


ORDERING INFORMATION

Ordering Number		Package	Packing	
Lead Free	Halogen-Free	Fackaye	Facking	
LM358L-D08-T	LM358G-D08-T	DIP-8	Tube	
LM358L-L09-T	LM358G-G09-T	SIP-9	Tube	
LM358L-P08-R	LM358G-P08-R	TSSOP-8	Tape Reel	
LM358L-S08-R	LM358G-S08-R	SOP-8	Tape Reel	
LM358L-SM1-R	LM358G-SM1-R	MSOP-8	Tape Reel	
LM358L-K08-2020-R	LM358G-K08-2020-R	DFN2020-8	Tape Reel	

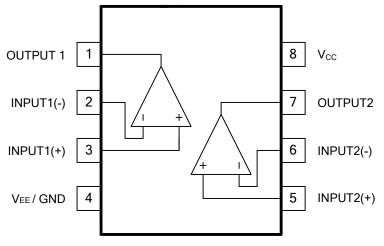


MARKING

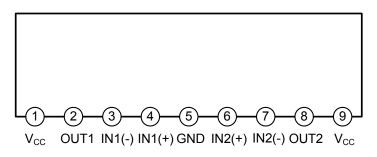


LM358

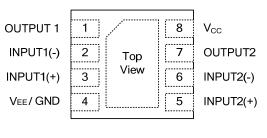
PIN DESCRIPTION



SOP-8/DIP-8/MSOP-8/TSSOP-8



SIP-9

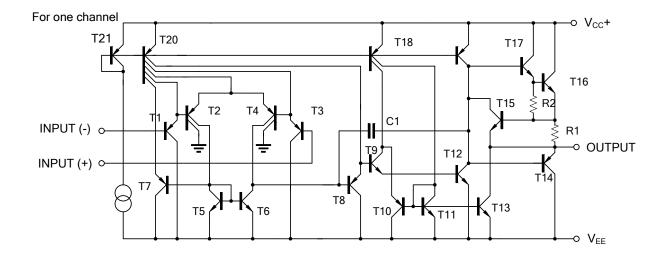






LM358

BLOCK DIAGRAM





ABSOLUTE MAXIMUM RATINGS

PARAMETER		SYMBOL	RATINGS	UNIT	
Supply Voltage		Vcc	±16 or 32	V	
Differential Input Voltage		V _{I(DIFF)}	±32	V	
Input Voltage		Vi	-0.3 ~ +32	V	
Output Short to Ground			Continuous		
Power Dissipation	SIP-9		750		
	DIP-8		625	mW	
	SOP-8	P _D	440		
	TSSOP-8		360		
	MSOP-8		300		
	DFN2020-8		830		
Junction Temperature		TJ	+125	°C	
Operating Temperature (Note 2)		T _{OPR}	-40 ~ +105	°C	
Storage Temperature		T _{STG}	-65 ~ +150	°C	

Notes: 1. Absolute maximum ratings are those values beyond which the device could be permanently damaged. Absolute maximum ratings are stress ratings only and functional device operation is not implied.

2. It is guarantee by design, not 100% be tested.

■ ELECTRICAL CHARACTERISTICS (V_{CC}=5.0V, V_{EE}=GND, T_A=25°C, unless otherwise specified)

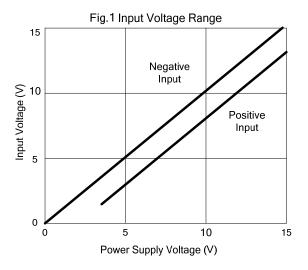
PARAMETER	SYMBOL	TEST CONDITIONS	MIN	TYP	MAX	UNIT
Input Offset Voltage	$V_{\text{I}(\text{OFF})}$	V _{CM} =0V toV _{CC} -1.5V V _{O(P)} =1.4V, R _S =0Ω		2.0	5.0	mV
Input Common Mode Voltage	V _{I(CM)}	V _{CC} =30V	0		V _{CC} -1.5	V
Differential Input Voltage	V _{I(DIFF)}				V _{CC}	V
Output Voltage Swing	V _{OH}	V_{CC} =30V, R _L =2K Ω	26			V
		V_{CC} =30V, R _L =10K Ω	27	28		V
	V _{OL}	V_{CC} =5V, $R_L \ge 10 K\Omega$		5	20	mV
Large Signal Voltage Gain	Gv	V _{CC} =15V, R _L ≧2KΩ V _{O(P)} =1V ~ 11V	25	100		V/mV
Device Oversky Overset	I _{CC}	R _L =∞, V _{CC} =30V		0.8	2.0	mA
Power Supply Current		R _L =∞, Full Temperature Range		0.5	1.2	mA
Input Offset Current	I _{I(OFF)}			5	50	nA
Input Bias Current	I _{I(BIAS)}			45	250	nA
Short Circuit Current to Ground	I _{SC}			40	70	mA
Output Current	I _{SOURCE}	V _I (+)=1V, V _I (-)=0V V _{CC} =15V, V _{O(P)} =2V	10	30		mA
	I _{SINK}	V _I (+)=0V, V _I (-)=1V V _{CC} =15V, V _{O(P)} =2V	10	15		mA
		V _I (+)=0V, V _I (-)=1V V _{CC} =15V, V _{O(P)} =200mV	12	100		μA
Common Mode Rejection Ratio	CMRR		65	80		dB
Power Supply Rejection Ratio	PSRR		65	100		dB
Channel Separation	CS	f=1KHZ ~ 20KHZ		120		dB

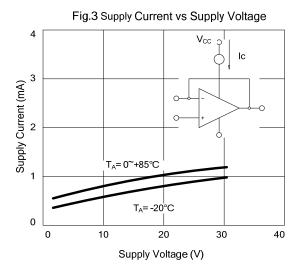


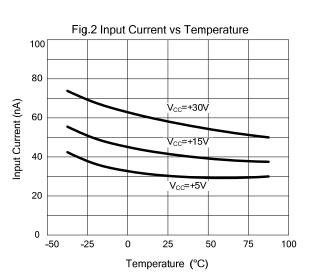
LM358

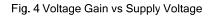
LINEAR INTEGRATED CIRCUIT

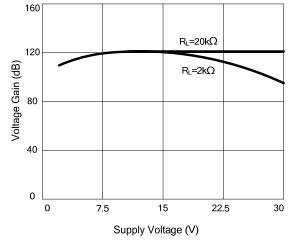
TYPICAL CHARACTERISTICS

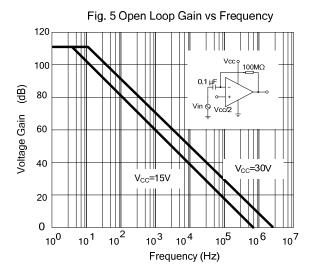


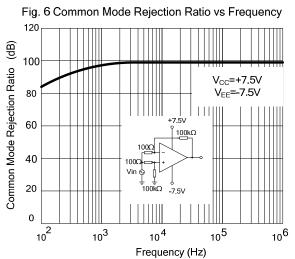






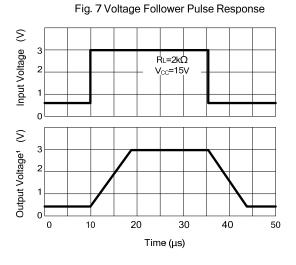


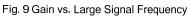


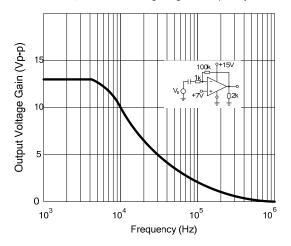




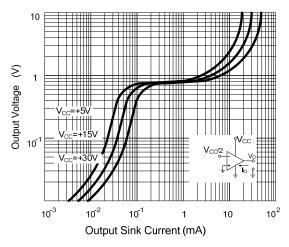
TYPICAL CHARACTERISTICS(Cont.)

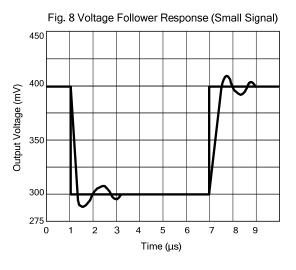


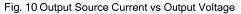


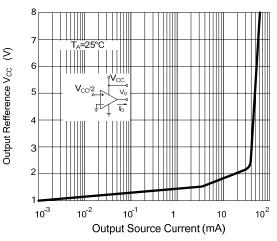




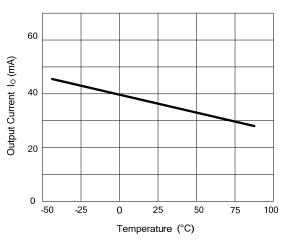














UTC assumes no responsibility for equipment failures that result from using products at values that exceed, even momentarily, rated values (such as maximum ratings, operating condition ranges, or other parameters) listed in products specifications of any and all UTC products described or contained herein. UTC products are not designed for use in life support appliances, devices or systems where malfunction of these products can be reasonably expected to result in personal injury. Reproduction in whole or in part is prohibited without the prior written consent of the copyright owner. The information presented in this document does not form part of any quotation or contract, is believed to be accurate and reliable and may be changed without notice.

